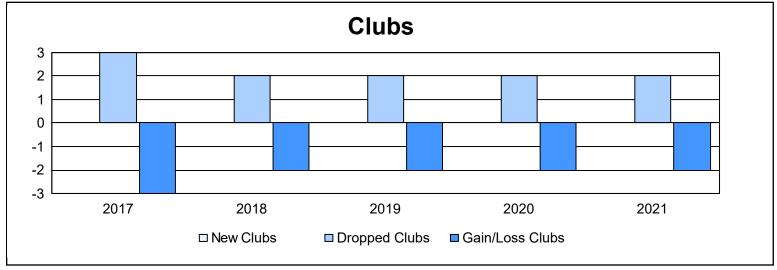
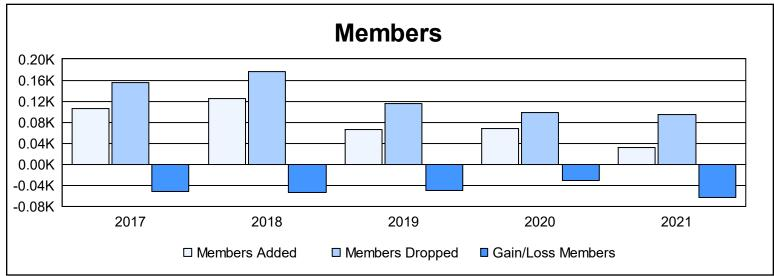
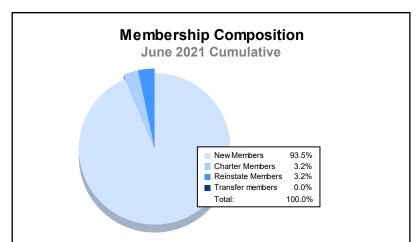
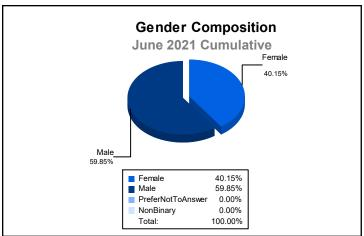
District 36 R As of June 2021 Cumulative

Year	New Clubs	Dropped Clubs	Gain/ Loss Clubs	New Members	Charter Members	Reinstate Members	Transfer Members	Total Member Added	Total Members Dropped	Gain/ Loss Members
2016-2017	0	3	-3	89	2	6	8	105	156	-51
2017-2018	0	2	-2	91	3	3	27	124	177	-53
2018-2019	0	2	-2	57	0	3	6	66	115	-49
2019-2020	0	2	-2	49	1	4	13	67	98	-31
2020-2021	0	2	-2	29	1	1	0	31	95	-64
Average	0	2	-2	63	1	3	11	79	128	-50









MBR0065 Page 2 of 2 5/10/2022 2:54:27AM